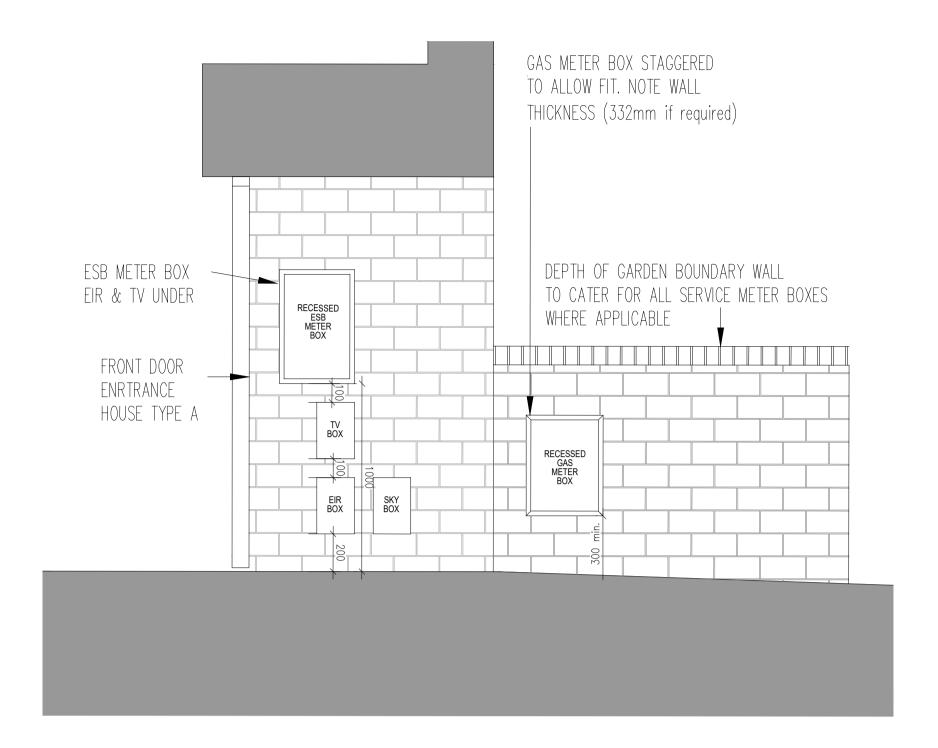
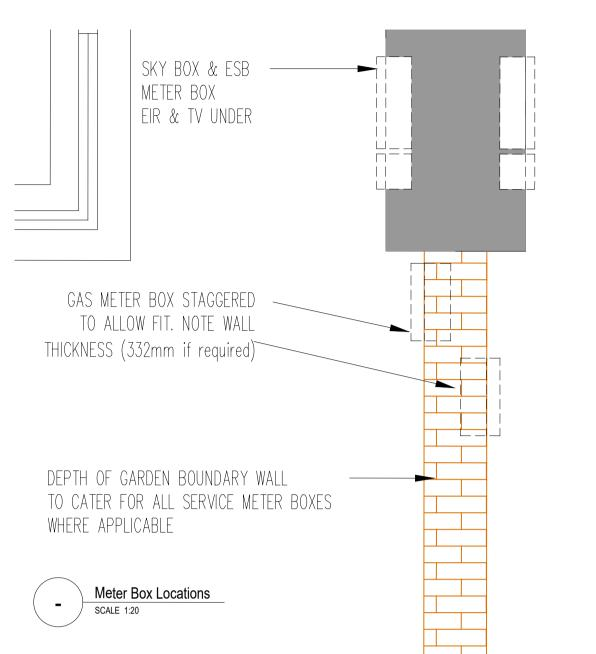


ELEVATION OF TYPICAL BIN STORE



METER BOX DETAIL HOUSE TYPE A ELEVATION



METER BOX DETAIL HOUSE TYPE A PLAN

CONCRETE COBBLE BLOCK PAVING TO FRONT GARDEN AREAS. TEGULA NATURAL (OR EQUIVALENT PRODUCT). SIZES: 208 x 173mm, 173 x 173mm, 138 x 173mm. THICKNESS: 80mm

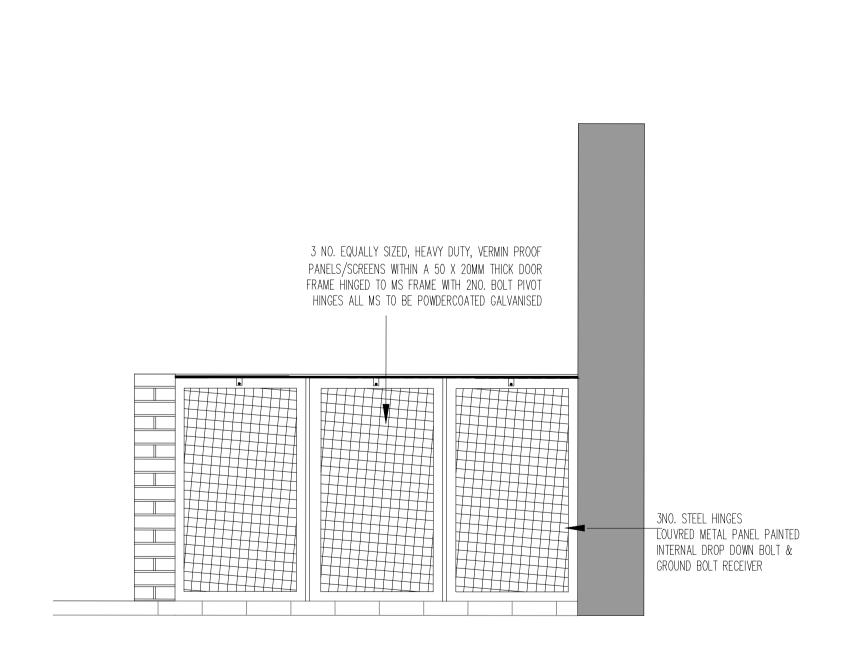
BRICK TO FRONT WALL: CLAY FACING BRICKWORK TO ALL EXTERNAL AND FRONT BOUNDARY WALLS. DIMENSIONS 215 X 102 X 65mm. COLOR: STAFFORDSHIRE BLUE BRINDLE SMOOTH

BRICK CAPPING NOTE: BULLNOSED BRICK CAP TO ALL BOUNDARY WALLS BETWEEN GARDEN AND PATHWAY STANDARD BRICK CAP TO REST. Z22 CLEAR SEALANT APPLIED IN 3 COATS TO TOP SURFACE OF ALL CAPPING BRICKS (NOT SIDES)

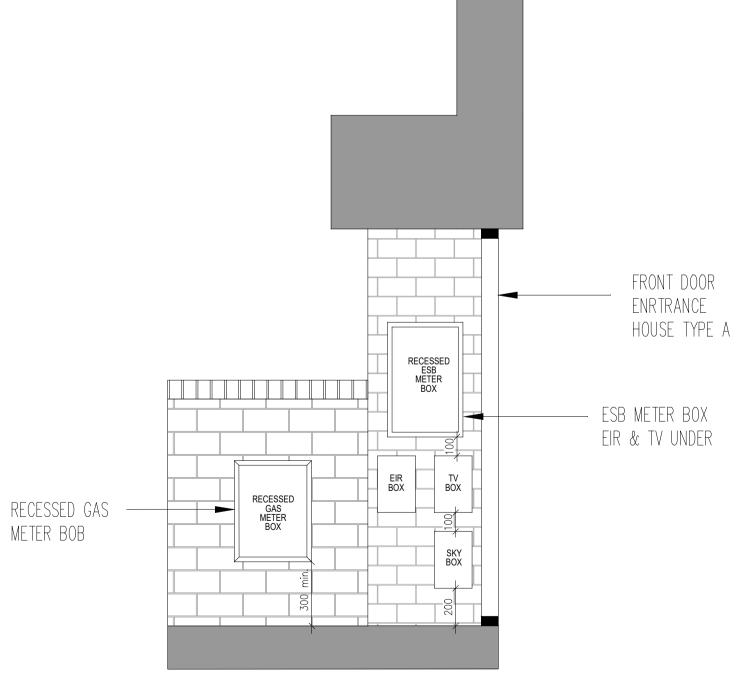
LEGEND:

INDICATES LOWER BRICK WALL @ 525mm

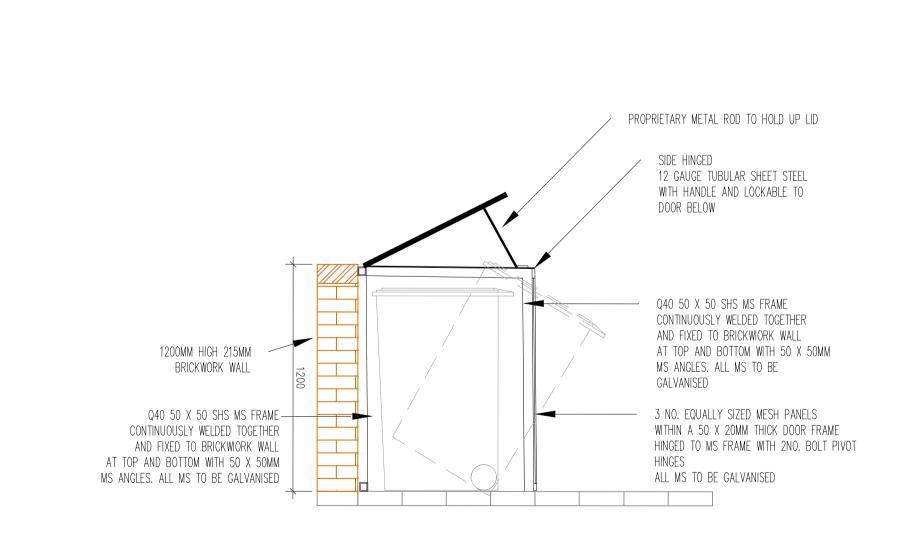
INDICATES HIGHER BRICK WALL



ELEVATION OF TYPICAL BIN STORE (1:20)



METER BOX DETAIL ELEVATION



SECTION A THROUGH TYPICAL BIN STORE (1:20)

All works to be carried out using proper materials which are fit for the use they are intended and for the condition in which they are to be used.

All materials used in connection with the works to comply with the Construction Products Regulation (EU) No. 305/2011 and the harmonised technical specification/standards that fall within the remit of the CPR



van Dijk Architects PH. 042-9354466 FAX. 042-9354460 INFO@VANDIJKARCHITECTS.COM

Typical Bin Store Details Proposed Development at Clonminch

CLONMINCH 1757-PA-501 STEINFORT INVESTMENT 1757-PA-50I 10/07/2020 DW

Figured dimensions must be used in preference to scaled dimensions. Any dimensional discrepancies must be Reported to the Architect immediately. This drawing remains the copyright of van Diuk Architects. It must no be used for any purpose building or otherwise without the express permission of this practice. Do not copy of Redistribute these drawings or any additional information without the expressed approval of vanDijk Architect